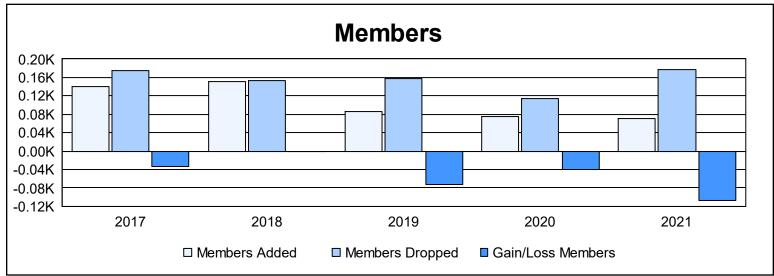
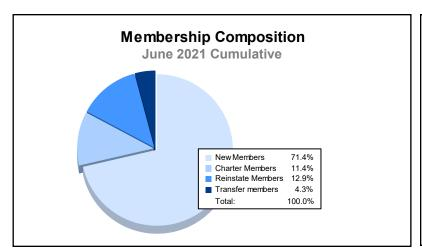
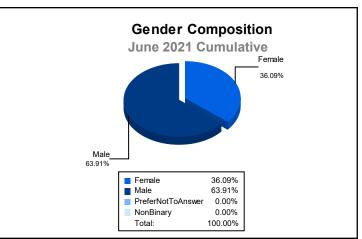
District 104 A As of June 2021 Cumulative

Year	New Clubs	Dropped Clubs	Gain/ Loss Clubs	New Members	Charter Members	Reinstate Members	Transfer Members	Total Member Added	Total Members Dropped	Gain/ Loss Members
2016-2017	1	0	1	115	20	4	2	141	175	-34
2017-2018	0	0	0	102	10	5	34	151	153	-2
2018-2019	0	0	0	75	0	3	7	85	158	-73
2019-2020	0	0	0	71	0	2	1	74	115	-41
2020-2021	0	7	-7	50	8	9	3	70	177	-107
Average	0	1	-1	83	8	5	9	104	156	-51









MBR0065 Page 2 of 2 11/15/2021 2:33:28AM